# Heavy-Duty LED Revolving Warning Light & Electric Horn Combination for Vessels and Heavy Industry Applications

# SHDL/ SHD2L











Thank you for purchasing Qlight's products. Please read this user manual carefully prior to installation and operation to ensure safe and correct use.

# **▲** Precautions for Safety

Failure to follow the instructions below may cause a loss of life or serious physical injury.

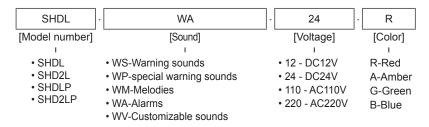
- 1. During wiring or maintenance, please completely turn off the power of the product. (Failure to follow this may lead to an electric shock.)
- 2. Do not install the product in locations that subjects it to excessive dust or water other than the conditions designated by the IP protection ratings indicated for each product. (Failure to follow these instructions may cause a fire to the product, electric shock, physical injury, malfunction or damage to the product.)
- 3. Do not alter or repair this product. If maintenance or repair service is required, please contact your local Qlight contact point. (Failure to follow these instructions may lead to fire, electric shock, or product damage.)
- 4. Please apply the correct voltage to the product. (Failure to follow these instructions may lead to fire, electric shock, or product damage.)
- 5. When the product is applied to a condition that may impact lives or property, please make sure to have a double safety device. (Failure to follow this may cause damage to property, fire, electric shock and loss of life.)

# 🔥 🛕 Precautions for Correct Use

Failure to follow the proper instructions may cause damage to property, the product, or malfunction of the product that would void the warranty.

- 1. Please remove any objects that can interrupt ventilation around the product.
- 2. Please turn off the power of the product immediately if it fails to operate properly.
- 3. Carefully wire the product according to each product's specification.
- 4. Please be careful in preventing chemicals such as thinner, benzene, etc. in contact with the surface of the product.
- 5. Do not apply excessive force/impact to the product.

# **Ordering Specifications**



# **Product Specifications**

Model number	Voltage	Current	Sound pattern and volume	Certificate	Weight	Color
SHDL SHDLP	DC12V	2.511A	WS-5 Warning Sounds : Max.118dB     WP-5 special warning sounds : Max.118dB     WM-5 Melodies : Max.118dB     WA- 5 Alarms : Max.116dB     WV-5 Customizable sounds : Max.113dB	CCS WABS	• SHDL	R-Red A-Amber G-Green B-Blue
	DC24V	1.222A			DC-3.02kg AC-3.39kg	
	AC110V	0.286A			• SHDLP DC-3.27kg	
	AC220V	0.143A			AC-3.64kg	
SHD2L SHD2LP	DC12V	4.722A	WP-special warning sounds: Max.118dBx2     WM-5 Melodies: Max.118dBx2     WM-5 Alarms:116dBx2	ABS	• SHD2L	
	DC24V	2.188A			DC-4.07kg AC-4.45kg	
	AC110V	0.513A			• SHD2LP DC-4.32kg	
	AC220V	0.256A	WV-5 Customizable sounds :113dBx2		AC-4.70kg	

• Protection rating : IP66

• Ambient operating temperature : -30°C to +50°C



Please scan the QR code for more detailed product information.

www.qlight.com

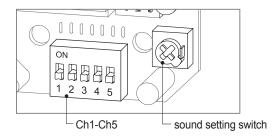
**Dimensions** (Units:mm)

# SHDL/ SHDLP Ø135 PROTECTION CAGE CABLE ENTRY PF1/2" 4-Ø8.5 FITTING HOLES 128 87 40 255

### \* \*(227) represents without protection cage.

# SHD2L/ SHD2LP ### SHD2

# Sound Setting - Select using the switch inside of the unit.



Standard unit has 5 built-in sound tones.
 Select different built-in sounds using the sound setting switch.

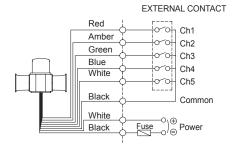
## ■ Sound Type by Group

Category	Sound pattern	Channel	Sound tone	volume (Max.)	
		Ch1	Fire.A-ANG	118dB	
WS	C \\/	Ch2	Emergency WA-U		
	5 Warning sounds	Ch3	Ambulance PI-PO		
	Sourius	Ch4	Machinery Fault		
		Ch5	High Expansion		
		Ch1	Fire.A-ANG	118dB	
	5 Special	Ch2	Abandon Alarm		
WP	Warning	Ch3	Machinery Fault		
	sounds	Ch4	High Expansion		
		Ch5	7 Short Pl. / 1 Long		
		Ch1	Sweet Home		
		Ch2	For Elise		
WM	5 Melodies	Ch3	Cuckoo's Waltz	118dB	
		Ch4	Piano Sonata		
		Ch5	Turkish March		
		Ch1	Beep Intermittent		
		Ch2	Door Chime	116dB	
WA	5 Alarms	Ch3	Phone Ring		
		Ch4	PI.PI.PI Short		
		Ch5	Tripping Beat		
WV	5 Customiz- able sounds	Ch1-Ch5	Available upon request (customized voice type)	113dB	

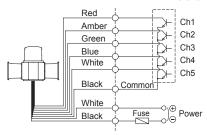
# Wiring Instructions for LC Type

LC type product with exposed sound selection signal line is avaliable upon request. Please refer to the diagram below for wiring.

# SHDL/ SHDLP-DC/AC SHD2L/ SHD2LP-DC/AC



### EXTERNAL TRASISTOR-NPN



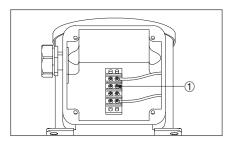
- External power line UL1015 AWG18(0.75sq) x 2C 400mm
- External signal line UL1007 AWG22(0.3sq) 400mm

# **Volume Adjustment**



- The volume output of this product is adjustable.
- Turn the volume dial clockwise to increase the volume, and turn counter clockwise to decrease the volume.
- There will be no sound when the dial is put at MIN.

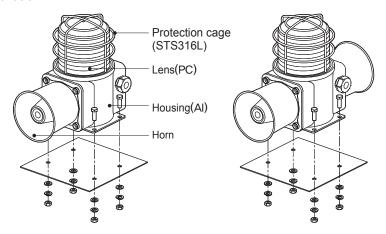
# **Terminal Box Wiring Instructions**



- Terminal block is located inside of the product. Unscrew the 4 bolts located in the upper body to get rid of the upper lighting element of the unit.
- Please apply fork (U-type) or ring (O-type) locking spade terminal at naked tip of the wire for secure connection.
- Please wire the power line to terminal ①
- For AC type products, wire regardless of polarity.
- For DC type products, wire terminal of black line to (-) polarity.

# Parts Definition/ Installation/ Light Function Selection/ Mounting Hole Specifications

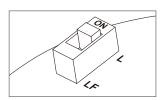
## ■ Parts Definition/ Installation



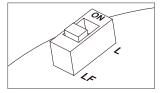
- · First, machine holes on the mounting surface.
- The mounting hole of this product is 8.5mm in diameter.
- When machining taps, fasten the bolt through the mounting hole of the bracket.
- When machining holes, insert the bolt through the hole of the product, and tighten the nut from the opposite side of the mounting surface.
- When assembling using bolt and nut, please make sure to use flat washer and spring washer.

# ■ Light Function Selection

• Please refer to the chart below to use light function selection switch located inside the product.



▶L: Steady

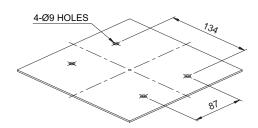


▶LF: Flashing

 Default function is set at steady LED. Select the desired function for your application during installation.

## ■ Mounting Hole Specifications

 Machine holes on the mounting surface referring to the diagram below.



# Installation Environment and Protection Rating

- This product is designed for use with protection rating of IP66.
- If the product is installed in locations that subject it to excessive dust or water other than the designated IP protection rating indicated(IP66), it may cause malfunction or damage to the product.
- In case of outdoor applications, install the product in the upright position. Do not install the product horizontal or upside-down positions where water can potentially penetrate into the product and impact it's operation.
- For further information, please visit our website (www.qlight.com).

♠ For your safety

Specification and dimensions listed in this catalogue subject to change without notice for product quality improvement. The newest product information is available on our website.(www.qlight.com)

Please read the instruction manual attached to the product carefully before installation and use.

# Qlight Co., Ltd. www.qlight.com | trade@qlight.com

Head Office | Suite #1510, STX-V Tower, 128 Gasan digital 1-ro, Geumcheon-gu, Seoul, Korea Tel. +82-80-328-2222 Fax: +82-2-2679-6154 Factory | 185-25, Mukbang-ro, Sangdong-myeon, Gimhae-si, Gyeongsangnamdo, Korea Tel. +82-80-328-1111 Qlight Overseas Sales Dept | 704 Nakdong-daero, Sasang-gu, Busan, Korea(Eomgung-Dong) Tel: +82-51-620-4100 Qlight Public Relations & Marketing Team Office | 704 Nakdong-daero, Sasang-gu, Busan, Korea(Eomgung-Dong) Tel: +82-51-245-0017

Qlight USA, Inc. www.qlight.com www.qlightusa.com | sales@qlightusa.com | 3003 North First Street, Suite #341, San Jose, CA 95134 USA Tel. +1.408.519.5740 Fax. +1.408.519.5739

SHANGHAI Qlight Electronic Co., Ltd. www.qlight.com www.qlightcn.com | qlightcn@qlight.com China Factory/ Shanghai Sales Office | #19, Nanda Road, Baoshan Area, Shanghai, China Tel. +86.21.6651.7100 Fax. +86.21.6315.3929



Product Operation Inquiry / Customer Support +82-51-620-4100

You can expect prompt service if you have exact information such as model name, symptom, telephone number and address.

\*ALL PRODUCT, PRODUCT SPECIFICATIONS AND DATA ARE SUBJECT TO CHANGE WITHOUT NOTICE TO IMPROVE

\*\*PRODUCT SPECIFICATION OR DESIGN OR OTHERWISE.\*\*

RELIABILITY, FUNCTION OR DESIGN OR OTHERWISE.

Head office: Suite #1510, STX-V Tower, 128 Gasan digital 1-ro, Geumcheon-gu, Seoul, Korea (Postal Code: 08507)

Factory: 185-25, Mukbang-Ro, Sangdong-Myeon, Gimhae-Si, Gyeongsangnam-Do, Korea (Postal Code: 50805)

www.qlight.com