LED Revolving Warning Light and Electric Horn Combination for Vessels and Heavy Industry Applications

SEDLR/ SDLR/ SMDLR



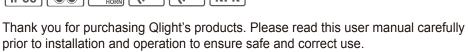


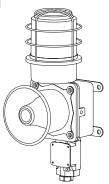












Precautions for Safety

Failure to follow the instructions below may cause a loss of life or serious physical injury.

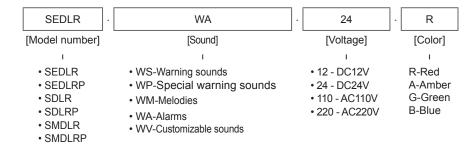
- 1. During wiring or maintenance, please completely turn off the power of the product. (Failure to follow this may lead to an electric shock.)
- 2. Do not install the product in locations that subjects it to excessive dust or water other than the conditions designated by the IP protection ratings indicated for each product. (Failure to follow these instructions may cause a fire to the product, electric shock, physical injury, malfunction or damage to the product.)
- 3. Do not alter or repair this product. If maintenance or repair service is required, please contact your local Qlight contact point. (Failure to follow these instructions may lead to fire, electric shock, or product damage.)
- 4. Please apply the correct voltage to the product. (Failure to follow these instructions may lead to fire, electric shock, or product damage.)
- 5. When the product is applied to a condition that may impact lives or property, please make sure to have a double safety device. (Failure to follow this may cause damage to property, fire, electric shock and loss of life.)

▲ Precautions for Correct Use

Failure to follow the proper instructions may cause damage to property, the product, or malfunction of the product that would void the warranty.

- 1. Please remove any objects that can interrupt ventilation around the product.
- 2. Please turn off the power of the product immediately if it fails to operate properly.
- 3. Carefully wire the product according to each product's specification.
- 4. Please be careful in preventing chemicals such as thinner, benzene, etc. in contact with the surface of the product.
- 5. Do not apply excessive force/impact to the product.
- 6. Failure to follow any of the instructions above may cause malfunction or damage to the product, fire, and electric shock.

Ordering Specifications





Please scan the QR code for more detailed product information.

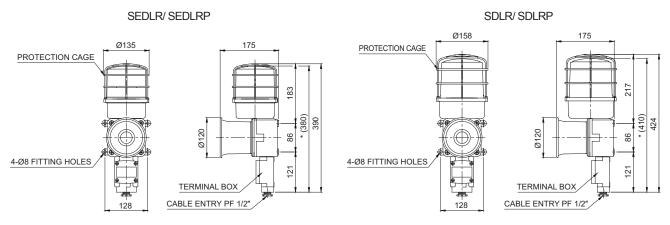
www.qlight.com

Product Specifications

Model number	Voltage	Current	Sound pattern and volume	Certificate	Weight	Color
SEDLR SEDLRP	DC12V	2.633A	WS-5 Warning Sounds: Max.118dB WP-Special warning sounds: Max.118dB WM-5 Melodies: Max.118dB WA-5 Alarms: Max.116dB WV-5 Customizable sounds: Max.113dB	& ABS KR CCS	• SEDLR : DC-3.09kg, AC-3.86kg • SEDLRP : DC-3.34kg, AC-4.11kg	R-Red A-Amber G-Green B-Blue
	DC24V	1.288A				
	AC110V	0.308A				
	AC220V	0.154A				
SDLR SDLRP	DC12V	2.633A	WS-5 Warning Sounds: Max.118dB WP-Special warning sounds: Max.118dB WM-5 Melodies: Max.118dB WA-5 Alarms: Max.116dB WV-5 Customizable sounds: Max.113dB	R KR	• SDLR : DC-3.36kg, AC-4.13kg • SDLRP : DC-3.65kg, AC-4.42kg	
	DC24V	1.288A				
	AC110V	0.308A				
	AC220V	0.154A				
SMDLR SMDLRP	DC12V	2.522A	WS-5 Warning Sounds: 120dB WP-Special warning sounds: Max.120dB WM-5 Melodies: Max.120dB WA-5 Alarms: Max.118dB WV-5 Customizable sounds: Max.115dB	-	• SMDLR : DC-5.91kg, AC-6.68kg • SMDLRP : DC-6.20kg, AC-6.97kg	
	DC24V	1.322A				
	AC110V	0.326A				
	AC220V	0.163A				

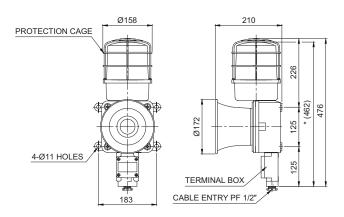
- Protection rating : IP66
- Ambient operating temperature : -20°C to +50°C

Dimensions (Units : mm)



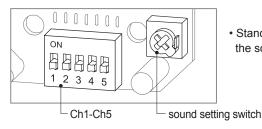
 $\,\,$ *(410) represents SDLR size without protection cage.

SMDLR/SMDLRP



 $\,\,^*$ *(462) represents SMDLR size without protection cage.

Sound Selection - Using Internal Switch (Built-in Sound Type)



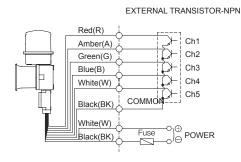
• Standard unit has 5 built-in sound tones. Select different built-in sounds using the sound setting switch.

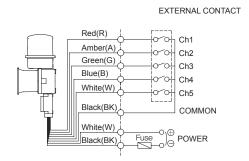
■ Sound Type by Group

Catagon	Sound pattern	Channel	Sound tone	Volume (Max.)		
Category				SEDLR/ SEDLRP/ SDLR/ SDLRP	SMDLR/ SMDLRP	
WS	5 Warning sounds	Ch1	Fire.A-ANG			
		Ch2	Emergency WA-U		120dB	
		Ch3	Ambulance PI-PO	118dB		
		Ch4	Machinery Fault			
		Ch5	High Expansion			
WP	5 Special Warning sounds	Ch1	Fire.A-ANG		120dB	
		Ch2	Abandon Alarm			
		Ch3	Machinery Fault	118dB		
		Ch4	High Expansion			
		Ch5	7 Short Pl. / 1 Long			
WM	5 Melodies	Ch1	Sweet Home		120dB	
		Ch2	For Elise			
		Ch3	Cuckoo's Waltz	118dB		
		Ch4	Piano Sonata			
		Ch5	Turkish March			
WA	5 Alarms	Ch1	Beep Intermittent		118dB	
		Ch2	Door Chime			
		Ch3	Phone Ring	116dB		
		Ch4	PI.PI.PI Short			
		Ch5	Tripping Beat			
WV	5 Customizable	Ch1-	Available upon request	113dB 115	115dB	
	sounds	Ch5	(customized voice type)	11305	11000	

Wiring Instructions for LC Type

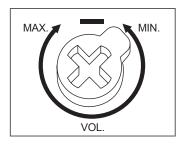
• LC type product with exposed sound selection signal line is avali-able uapon request. Please refer to the diagram below for wiring.





- External power line UL1015 AWG18(0.75sq) x 2C 400mm
- External signal line UL1007 AWG22(0.3sq) 400mm

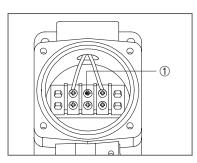
Volume Adjustment



Volume Dial

- The volume output of this product is adjustable.
- Turn the volume dial clockwise to increase the volume, and turn counter clockwise to decrease the volume.
- There will be no sound when the dial is put at MIN.

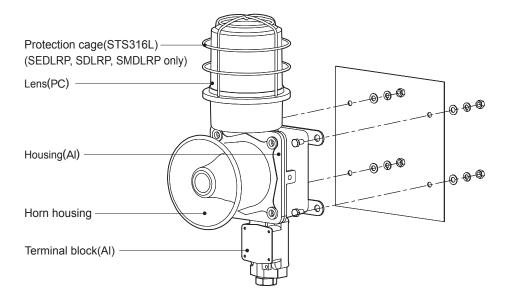
Terminal Box Wiring Instructions



- Terminal block is located inside of the product. Unscrew the 4 bolts located in the upper body to get rid of the upper lighting element of the unit.
- Please apply fork (U-type) or ring (O-type) locking spade terminal at naked tip of the wire for secure connection.
- Please wire the power line to terminal ①
- For AC type products, wire regardless of polarity.
- For DC type products, wire terminal of black line to (-) polarity.

Parts Definition/Installation

■ Parts Definition

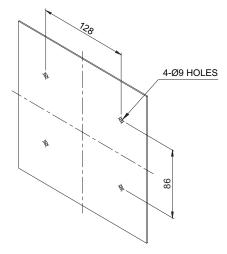


■ Installation

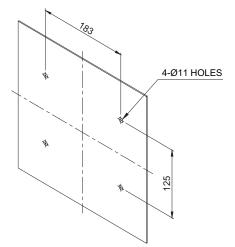
- First, machine taps or holes on the mounting surface.
- The mounting hole of this product is 8mm(SEDLR/SEDLRP/ SDLR/SDLRP only), 11mm(SMDLR/ SMDLRP only)mm in diameter.
- When machining taps, fasten the bolt through the mounting hole of the product.
- When machining holes, insert the bolt through the hole of the product, and tighten the nut from the opposite side of the mounting surface
- When assembling using bolt and nut, please make sure to use flat washer and spring washer.

Mounting Hole Specifications

• Machine holes on the mounting surface referring to the diagram below.



SEDLR/ SEDLRP /SDLR/SDLRP



SMDLR/SMDLRP

Installation Environment and Protection Rating

- This product is designed for use with protection rating of IP66.
- If the product is installed in locations that subject it to excessive dust or water other than the designated IP protection rating indicated(IP66), it may cause malfunction or damage to the product.
- In case of outdoor applications, install the product in the upright position. Do not install the product horizontal or upside-down positions where water can potentially penetrate into the product and impact it's operation.
- For further information, please visit our website (www.qlight.com).

• Qlight products are designed to meet strict quality and technical standards. Thus, the Qlight brand is widely recognized for its high quality and technical innovations from leading institutions around the world.



ISO International Organization for Standardization

Qlight quality assurance systems have been certified by ISO by applying the ISO 9001:2008, KS Q ISO 9001:2009 regulation.



ATEX The European Regulatory
Framework or Manufacture,
Installation and Use of Equipment in Explosive Atmospheres

Qlight's explosion proof products comply with ATEX Directives 94/9/EC.



KCs Explosion Proof Device Safety Certification System

The safety performance of machines and equipment subject to safety certification and Technical capability and production system have been certified safety certification standards.



ABS American Bureau of Shipping

Qlight's design and quality assurance system has been certified by the American Bureau of Shipping.



CCS China Classification Society

Qlight's design and quality assurance system has been certified by the China Classification Society.



LR Lloyd's Register

Qlight's design and quality assurance system has been certified from Lloyd's Register.



KC Korea Safety Certification

Qlight's products are certified by KC for preventing accident caused by fire.



CCC China Compulsory Certificate

Qlight's has obtained CCC which guarantees safety, protection against fraud, environment, etc.



UL Underwriters Laboratories

Qlight's design and quality assurance system has been certified from UL to ensure the stability of consumption goods and to protect consumers.



ICAO International Civil Aviation Organization

Qlight guarantees our products satisfy the criteria regulated by the International Civil Aviation Organization(ICAO, FAA).



IECEx International Explosion Proof Certification (IECEx)

Certified that Qlight's products are being manufactured and manage according to international standards.



NEPSI National Supervision and Inspection Center for Explosion Protection and Safety of Instrumentation

Qlight's design and manufacturing system meets the People's Republic of China National explosion proof Standard. (Chinese Standard-GB3836/GB12476)



TIIS Japan Explosion-proof Certification

TIIS is a Japanes explosion proof test and certification system accordance with the Ministry of Health, Labour and Welfare Notice and the explosion proof guidelines for factory electrical equipment. Qlight's explosion proof products hasve been tested and certified by TIIS.



RMRS Russian Maritime Register of Shipping

Qlight's design and quality assurance system has been certified from Russian Maritime Register of Shipping.



KR Korean Register of Shipping

Qlight's design and quality assurance system has been certified by the Korean Register of Shipping.



E-mark Commission Directive Regarding Vehicle Industry

Qlight has obtained EU mark for approved vehicles and vehicle components sold into the EU(EEA: European Economic Area)



KCC Conformity Assessment of Broadcasting Communication Equipment

Qlight has been certified to protect the electromagnetic environment that causes unwanted electromagnetic waves from the device, communication failure due to other devices or external radio waves, and malfunction of the device.



CCCF China Certification Center for Security & Protection

Qlight has passed the rigorous examination process of "Passing Fire Protection Products Centering" In order to sell fire-fighting products such as fire alarm equipment to Chinese market



CE European Commission

Qlight has been certified by the European Commission



RoHS2 Restriction of Hazardous Substances Directive

Qlight c omplies with the Restriction of Hazardous Substances Directive by limiting its use of hazardous materials.



Specification and dimensions listed in this catalogue subject to change without notice for product quality improvement. The newest product information is available on our website.(www.qlight.com)

Please read the instruction manual attached to the product carefully before installation and use.

Qlight Co., Ltd. www.qlight.com | trade@qlight.com

Head Office | Suite #1510, STX-V Tower, 128 Gasan digital 1-ro, Geumcheon-gu, Seoul, Korea

Tel. +82-2-2679-6152(Toll free. +82-80-328-2222) Fax. +82-2-2679-6154

 $Factory \mid 185-25, Mukbang-ro, Sangdong-myeon, Gimhae-si, Gyeongsangnamdo, Korea Tel. +82-55-328-1111 (Toll free. +82-80-328-1111) (Toll free. +82-80-328-11111) (Toll free. +82-80-328-11111) (Toll free. +82-80-328-11111) (Toll free. +82-80-328-111$

Qlight Overseas Sales Dept | 704 Nakdong-daero, Sasang-gu, Busan, Korea(Eomgung-Dong) Tel: +82-51-620-4100

Qlight Public Relations & Marketing Team Office | 704 Nakdong-daero, Sasang-gu, Busan, Korea(Eomgung-Dong) Tel. +82-51-245-0017

Qlight USA, Inc. www.qlight.com www.qlightusa.com | sales@qlightusa.com

3003 North First Street, Suite #341, San Jose, CA 95134 USA Tel. +1-408-519-5740 Fax. +1-408-519-5739

SHANGHAI Qlight Electronic Co., Ltd. www.qlight.com www.qlightcn.com | qlightcn@qlight.com

China Factory/ Shanghai Sales Office | #19, Nanda Road, Baoshan Area, Shanghai, China Tel. +86-21-6651-7100 Fax. +86-21-6315-3929



Product Operation Inquiry / Customer Support +82-51-620-4100

You can expect prompt service if you have exact information such as model name, symptom, telephone number and address.

* ALL PRODUCT, PRODUCT SPECIFICATIONS AND DATA ARE SUBJECT TO CHANGE WITHOUT NOTICE TO IMPROVE

**ALL PRODUCT, PRODUCT SPECIFICATIONS AND DATABASE SUBJECT TO CHANGE WITHOUT NOTICE TO HIM NOVE RELIABILITY, FUNCTION OR DESIGN OR OTHERWISE.

Head office: Suite #1510, STX-V Tower, 128 Gasan digital 1-ro, Geumcheon-gu, Seoul, Korea (Postal Code: 08507)
Factory: 185-25, Mukbang-Ro, Sangdong-Myeon, Gimhae-Si, Gyeongsangnam-Do, Korea (Postal Code: 50805)

www.qlight.com